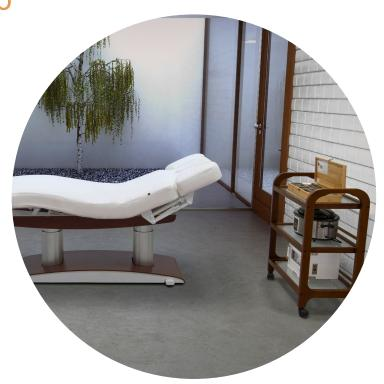


Weelkome to the Weelko SPA experience

Weelko not only designs furniture; Weelko works to create pleasant work environments, which contribute to get away from daily stress and to find oneself. In short, Weelko seeks your well-being and this time does it hand in hand with two products that combine the wood and basalt warmth with the softness of the comfortable upholstery. It is about the spa table Troch and the massage stones sets Breathe.

Bank yourself on creating an integral wellness space with the Weelko products, their calm and energy have arrived to enter your centre and create a Weelko experience.



Troch, a spa experience in a table

The new SPA bed Troch is equipped with 4 motors that control the height, the inclination of the backrest, the legrest and the whole table tilt.



Metallic structure covered by dark or light colour plywood. Give a warm touch to your beauty centre with the finish of hardwood.





The mattress is a single block with 3 sections. Inside, 2 layers of viscoelastic material ensure the best comfort. High quality white PU upholstery. The bed is equipped with adjustable armrests and headrest with breather hole.

Options of the SPA table, Troch

Base of the table available in 2 tones of plywood

The Troch SPA bed is available in 2 tones. The frame plywood finished in natural colour (2259+) and in dark brown (2259+_BB). Choose the bed that better fits in your working atmosphere.





Standard hand controller and optional foot controller

The bed is equipped with a hand controller that adjusts the 4 engines. It allows an easy adjustment of all the bed positions. We can adjust the backrest, the leg rest, Trendelenburg and anti-Trendelenburg positions and the height of the bed.

As an option we can choose the foot controller which allows free movements of the above-mentioned positions. The foot controller is ideal to focus the attention on the patient during the whole treatment.





Bed Cover Weelko Spa

The table Troch has at your disposal a bed cover which adapts to the mattress. It is an ideal complement to prolong the upholstery lifespan and to ensure the hygiene and comfort of the patient.

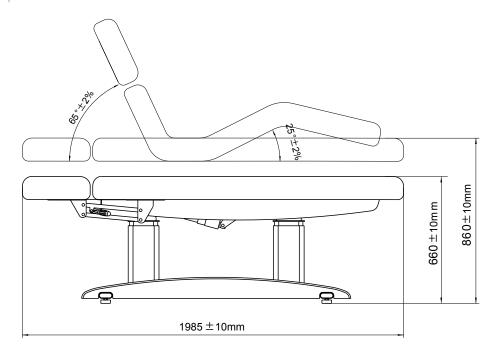
The cover is made of white terry cloth.


Rubber wheels

In order to ensure and facilitate the bed shift around your cabinet, Weelko offers rotary rubber wheels (360°) with brake. A complement that facilitates the work of the professional.



Technical specifications of the Troch SPA bed





Technical specifications:			
Size a	nd weight	Packing size (cm) Product size (cm) WxHxD Gross weight (kg) Net weight (kg)	204x81x72 cm 198x76x67/94 cm 104 124
Techn	ical info	Voltage Frequency	220 V—240 V 50 Hz/60 Hz
Maxin Adjusi Adjusi Adjusi Adjusi Motor Uphol Uphol	Max loading weight Maximum and minimum height Adjustment of the backrest angle Adjustment of the legrest angle Adjustment of the Trendelenburg angle Adjustment of the armrest height Motors Upholstery Upholstery thickness Assembly		180 kg 67/94 cm 65° 25° ±10° 9/10 cm 4 PU 14 cm it is delivered assembled

Breathe, the geothermal therapy with Stones

Breathe is a collection of 3 sets of basalt stones to use in geothermal therapy massages. The geothermal therapy with hot stones is a technique used for an integral massage that contributes to balance energy, release tension, relax muscles and reduce stress.

The dark stones are made of basalt. A material that comes from the very heart of the earth whose property is to retain warmth in a natural and innate way. The same material possesses a quiet energy that contributes to stimulate the circulation and to increase the cellular metabolism. In addition, its perfect 140-hour polishing gives them a pleasant touch and it is ideal to be in contact with the skin.



The **chakra stones** are the colourful stones and, according to the Hindu tradition, represent the 7 centres of the metaphysics and biophysics energy from the human body. They are nowadays related to our endocrine system and some of their components are proved to contribute to eliminate the negative energy and other metaphysical and physical impurities that remain in the human body.

The white marble stones are conceived for cold treatments, as they do not retain the human body warmth. These stones reduce swellings and their soft touch is very pleasant.



Breathe Ref. WK-S013

Set of 64 basalt stones. The box contains a whole of oval and flat stones of multiple dimensions: 2 extra-large stones (sacrum and solar plexus), 14 large ones (back and thighs), 14 medium ones (hands, arms, calves, feet and nape), 7 small ones (forehead, top and back of the head), 8 toe ones, 4 deep tissue ones, 2 contour ones (for the eyes) and 6 marble stones for cold therapy. 7 chakra stones are also included.



Breathe Ref. WK-S014

Set of 45 basalt stones. The box contains a whole of oval and flat stones of multiple dimensions: 1 extra-large stones (solar plexus), 10 large ones (back, thighs and sacrum), 14 medium ones (arms, calves, and feet), 6 small ones (forehead, top and back of the head), 8 toe ones, 2 deep tissue ones, 2 contour ones (for the eyes) and 2 marble stones for cold therapy.



Breathe Ref. WK-S015

Set of 36 basalt stones. The box contains a whole of oval and flat stones of multiple dimensions: 8 large stones (back and thighs), 14 medium ones (arms, hands, calves, feet and neck), 6 small ones (forehead, top and back of the head) and 8 toe ones.

HOW TO HEAT THE STONES

The safest way to heat stones is to use a professional massage stone heater.

Our stone heaters are equipped with a removable tank where you can place clean towels and arrange the hot stones. The tank is filled with water while covering the stones. Then the lid should be closed in way to reach the right temperature in the shortest possible time. Temperature can be adjusted thanks to the front screen and once the stones have been used, they can be introduced again inside to make them reach the desired temperature.





Chill - WK_S011

Harmony - WK_S012

Stones must be heated with professional stone heaters around 45°C.

In the meantime, prepare a bowl with cold water and some towels. Make sure with the patient that the temperature is safe for his/her comfort.

Take into account that the different sizes of the stones have different resistances to heat, so the temperature may differ according to the size of each stone. Test the temperature of the stones on your hands or fingers before using them on the patient's skin.

Before massage:

Start the treatment with the patient lying face down or face up, according to the body area to be treated. Rub the oil massage in your hands to heat it before applying it on the patient's skin. Massage the area to be treated gently.

How must the mini-stones be used for the pressure points

Use pressure point stones to massage the head, back, and hip; neck, arms, and legs. shoulders, abdomen and chest, the four extremities and feet, as can be seen in the images below.







How to use chakra stones?

Chakra uses healing stones to balance and harmonise the energy of the patient.

Place the amethyst on the forehead, the transparent stone on the ophrion, the rose near the throat, the green on the chest, the tiger eye stone in the belly, the agate in the lower abdominal part and the hoelite near the coccyx.





How to warm the neck

Heat an extra-large stone to place under the patient's neck when lying on the back. It is recommended to heat it around 43°C.



Massage on the back

- 1. It is recommended to combine traditional massage with the use of large and medium stones.
- 2. Use the stones to massage the patient's neck, back and hip according to the following images. You can also use the mini-stones for the pressure points to work the acupuncture points of the urinary bladder canal and other acupuncture points on both sides of the spine.
- 3. To achieve a full effect, the massage should last for at least 30 minutes.



Massage on thighs and calves

- 1.It is recommended to combine traditional massage with the use of large stones for thighs and large for the calves.
- 2. You can also use mini stones for pressure points to work acupuncture points to get a better result.
- 3.Use the stones to massage the hips, thighs, knees, calves and ankles of the body according to the following images.



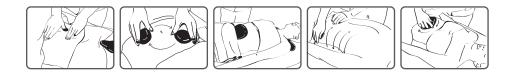
Massage on the arms

- 1. It is recommended to combine traditional massage with the use of large and medium stones.
- 2. As it can be seen in the images below, use the stones to massage shoulders, arms and hands.
- 3. You can also use mini-stones for pressure points to work acupuncture points.



Belly massage

- 1. It is recommended to combine traditional massage with the use of large and medium stones. You can also use one of the extra-large stones to heat the area, around 43°C.
- 2. . As you can see in the pictures below, use the stones to massage the belly and lower abdomen.
- 3. You can also use mini-stones for pressure points to work acupuncture points.



Foot massage

- 1.It is recommended to combine the traditional massage with the use of medium and small stones for the toes.
- 2. You can also use one of the medium stones to massage the arch of the foot, ankles and sole of the feet.
- 3. You will get a better effect if you use the mini-stones for the pressure points to work the acupuncture points.



Head massage

- 1.It is recommended to combine the traditional massage with the use of the small and medium stones indicated for facial massage.
- 2. Use the indicated stones to massage the forehead, temples, crown of the head, rhombencephalon, shoulders and the neck as shown in the images below.
- 3. You will get a better effect if you use the mini-stones for the pressure points to work the acupuncture points.













Face massage

- 1. Avoid eye contact with massage oil. Press acupuncture points around the eyes to release the meridians. Lightly rub temples and massage cheeks, ears and skull.
- 2. It is recommended to combine the traditional massage with the use of the small stones to place them on the head, forehead, cheeks and temples.
- 3. You will get a better effect if you use the mini-stones for the pressure points to work the acupuncture points.







Massage on face and head with white marble stones

In order to reactivate and refresh the body's functions of the patient, you can use cold marble stones to press on the temples, face, neck, hands, chest and soles of the feet before completing therapy with massage stones.

Use the marble stones at room temperature, it is not necessary to cool them, their own material will maintain the optimum temperature for cold treatment.

Remember that it is better to avoid contact with the cold marble with the patient's joints, which could worsen cases of arthritis or rheumatism.

- 1. Place the stones on the patient's forehead and leave them in this position for a while. Slightly move the stones with your fingertips and move them towards the temples, face and chin.
- 2. Press lightly with the white stones on the neck, brain and on the head crown as shown above.
- 3. Gently rub the hands and arch of the foot with the medium white stones.
- 4.Place a large white stone on the patient's chest to regain the usual breathing rhythm. It is recommended to use the small stones to work the neck, the hands and the soles of the feet, but you can also combine them with medians as well.











Visit our TECHNICAL INFO and download all the technical and commercial info that you may need. Pictures, dossiers, technical sheets, etc. Don't miss them!

Dossiers | Technical Zoom



Turn on the WEELKO TV at weelko.com and you will see the videos of other Weelko products. For those who think that an image is worth more than a thousand words!

VouTube | Weelko Barcelona



Barcelona
Pol. Ind. La Valldan
Camí de Garreta, 92
08600 Berga
Barcelona – Spain
T. +34 938 24 90 20 E. info@weelko.com W.www.weelko.com