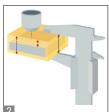
SAUTER CATALOGUE 2021

Gold tester SAUTER TN-GOLD





SAUTER





Ultrasonic measuring instrument for checking the authenticity of gold bars and coins

Features

- You can use the TN-GOLD to determine whether gold or silver bars and coins are genuine or whether they contain a core of a different material
- The instrument measures the thickness of gold bars and gold coins using ultrasound
- Process: Ultrasound waves are directed onto the test object using a sensor. The waves penetrate the test object, are then reflected from a surface opposite the object and then picked up again by the sensor. The measurement determined by this process will be compared with the material thickness as measured by a traditional calliper gauge. On the basis of the measurement given, false cores (Figure: grey) for example, those made of tungsten, lead, etc. can be easily identified, as the ultrasound reacts differently, compared with pure gold
- Selectable measuring units: mm, inch

- SAUTER SSG software (included) can be used to calculate the sound velocity for various precious metal alloys. This makes it possible to determine whether coins or ingots contain false cores or whether they consist of one and the same material. Compatible with the following operating systems: Windows® 7/8/10
- Known additions in tested gold items e.g. copper or silver – are compensated by the software
- In addition, the software determines the value of the gold item. The price of gold is polled on line continuously
- It is the only test process which measures right through the whole bar or the whole coin without interference and thereby guarantees the highest level of certainty
- Internal memory for up to 20 files (with up to 100 values per file)
- Base plate for adjustment incorporated
- 4 Delivered in a robust carrying case

Technical data

- Measuring precision: 0,5 % of [Max] \pm 0,04 mm
- Dimensions W×D×H 74×32×150 mm
- Battery operation, batteries standard 2× 1.5 V AA, AUTO-OFF function to preserve the batteries
- Net weight approx. 0,25 kg

Accessories

- Ultrasound contact gel, standard, can be reordered, approx. 60 ml, SAUTER ATB-US03
- External sensor, 7 MHz, Ø 6 mm, for thin test materials: Measuring range 0,75–80 mm (steel), SAUTER ATU-US02
- USB/PC connection cable, standard, SAUTER FL-A01
- Data transfer software, USB interface cable included, SAUTER ATU-04

STANDARD		OPTION					
		USB	→ 0 ← ZERO	BATT	1 DAY	SOFTWARE	ISO

Model	Measuring range	Readout	Sensor	Sound velocity	Option Factory calibration certificates	
	[Max]	[d]				
SAUTER	mm	mm		m/sec	KERN	
TN GOLD 80	0,75-80	0,01	7 MHz 6 mm	1000-9999	961-113	

SAUTER GmbH · c/o KERN & SOHN GmbH · Ziegelei 1 · 72336 Balingen · Germany · Tel. +49 7433 9933 - 0 · www.sauter.eu · info@sauter.eu

SAUTER CATALOGUE 2021

Pictograms



Adjusting program (CAL): For quick setting of the instrument's accuracy. External adjusting weight required



Calibration block: Standard for adjusting or correcting

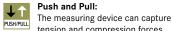
the measuring device

Peak hold function: PEAK

Capturing a peak value within a measuring process



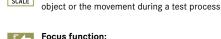
Scan mode: Continuous capture and display of measurements



tension and compression forces



Length measurement: Captures the geometric dimensions of a test



FOCUS

Focus function:

Increases the measuring accuracy of a device within a defined measuring range



Internal memory:

To save measurements in the device memory



Data interface RS-232:

Bidirectional, for connection of printer and PC



Profibus:

For transmitting data, e.g. between scales, measuring cells, controllers and peripheral devices over long distances. Suitable for safe, fast, fault-tolerant data transmission. Less susceptible to magnetic interference.



Profinet:

Enables efficient data exchange between decentralised peripheral devices (balances, measuring cells, measuring instruments etc.) and a control unit (controller). Especially advantageous when exchanging complex measured values, device, diagnostic and process information. Savings potential through shorter commissioning times and device integration possible



Data interface USB:

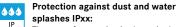
To connect the measuring instrument to a printer, PC or other peripheral devices

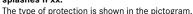
℅

Bluetooth* data interface: To transfer data from the balance/measuring

instrument to a printer, PC or other peripherals









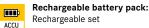
ZERO: Resets the display to "0"

Battery operation:



Ready for battery operation. The battery type is

specified for each device



Rechargeable set

230 V



230V/50Hz in standard version for EU. On request GB, AUS or USA version available



Power supply:

Integrated, 230V/50Hz in EU. More standards e.g. GB, AUS or USA on request



Motorised drive: The mechanical movement is carried ELECTRO out by a electric motor



Motorised drive:

The mechanical movement is carried out by a synchronous motor (stepper)



Μ

Fast-Move:

The total length of travel can be covered by a single lever movement



Verification possible:

The time required for verification is specified +3 DAYS in the pictogram



DAkkS calibration possible:

The time required for DAkkS calibration is shown in days in the pictogram

ISO +4 DAYS

Factory calibration: The time required for factory calibration is specified in the pictogram



Package shipment: The time required for internal shipping

preparations is shown in days in the pictogram

Pallet shipment:



The time required for internal shipping preparations is shown in days in the pictogram

*The Bluetooth® word mark and logos are registered trademarks owned by Bluetooth SIG, Inc. and any use of such marks by KERN & SOHN GmbH is under license. Other trademarks and trade names are those of their respective owners.

Your KERN specialist dealer:



It is a standardized interface command set for KERN balances and other instruments, which allows retrieving and controlling all relevant parameters and functions of the device. KERN devices featuring KCP are thus easily integrated with computers, industrial controllers and other digital systems

For connecting the scale/measuring instrument

GLP/ISO record keeping:

Of measurement data with date, time and PRINTER serial number. Only with SAUTER printers

WLAN data interface:

Data interface Infrared:

To connect relays, signal lamps,

To transfer data from the balance/measuring

instrument to a printer, PC or other peripherals

To transfer data from the measuring instrument

to a printer, PC or other peripheral devices

Control outputs (optocoupler, digital I/O):

To connect a suitable peripheral device for

analogue processing of the measurements

For output of an electrical signal depending

Using the saved values, the device

calculates statistical data, such as

To transfer the measurement data

to print out the measurement data

from the device to a PC

Network interface:

to an Ethernet network

average value, standard deviation etc.

A printer can be connected to the device

on the load (e.g. voltage 0 V - 10 V or current

Ì

WIFI

• (((() •

IR

_0_0_

SWITCH

ANALOG

ANALOG

1m

STATISTIC

SOFTWARE

古

LAN

KCP

PROTOCOL

valves, etc.

Analogue interface:

Analog output:

4 mA – 20 mA) Statistics:

PC Software:

Printer:

Measuring units:

Weighing units can be switched to e.g. non-metric at the touch of a key. Please refer to website for more details



Measuring with tolerance range

(limit-setting function): Upper and lower limiting can be programmed individually. The process is supported by an audible or visual signal, see the relevant model

S



